RAO-BLACKWELLIZING THE STRAIGHT-THROUGH GUMBEL-SOFTMAX GRADIENT ESTIMATOR

Max B. Paulus ETH Zürich max.paulus@inf.ethz.ch

Chris J. Maddison*
University of Toronto, Vector Institute
cmaddis@cs.toronto.ca

Andreas Krause ETH Zürich krausea@ethz.ch

ABSTRACT

Gradient estimation in models with discrete latent variables is a challenging problem, because the simplest unbiased estimators tend to have high variance. To counteract this, modern estimators either introduce bias, rely on multiple function evaluations, or use learned, input-dependent baselines. Thus, there is a need for estimators that require minimal tuning, are computationally cheap, and have low mean squared error. In this paper, we show that the variance of the straight-through variant of the popular Gumbel-Softmax estimator can be reduced through Rao-Blackwellization without increasing the number of function evaluations. This provably reduces the mean squared error. We empirically demonstrate that this leads to variance reduction, faster convergence, and generally improved performance in two unsupervised latent variable models.

1 Introduction

Models with discrete latent variables are common in machine learning. Discrete random variables provide an effective way to parameterize multi-modal distributions, and some domains naturally have latent discrete structure (e.g, parse trees in NLP). Thus, discrete latent variable models can be found across a diverse set of tasks, including conditional density estimation, generative text modelling (Yang et al., 2017), multi-agent reinforcement learning (Mordatch & Abbeel, 2017; Lowe et al., 2017) or conditional computation (Bengio et al., 2013; Davis & Arel, 2013).

The majority of these models are trained to minimize an expected loss using gradient-based optimization, so the problem of gradient estimation for discrete latent variable models has received considerable attention over recent years. Existing estimation techniques can be broadly categorized into two groups, based on whether they require one loss evaluation (Glynn, 1990; Williams, 1992; Bengio et al., 2013; Mnih & Gregor, 2014; Chung et al., 2017; Maddison et al., 2017; Jang et al., 2017; Grathwohl et al., 2018) or multiple loss evaluations (Gu et al., 2016; Mnih & Rezende, 2016; Tucker et al., 2017) per estimate. These estimators reduce variance by introducing bias or increasing the computational cost with the overall goal being to reduce the total mean squared error.

Because loss evaluations are costly in the modern deep learning age, single evaluation estimators are particularly desirable. This family of estimators can be further categorized into those that relax the discrete randomness in the forward pass of the model (Maddison et al., 2017; Jang et al., 2017) and those that leave the loss computation unmodified (Glynn, 1990; Williams, 1992; Bengio et al., 2013; Chung et al., 2017; Mnih & Gregor, 2014; Grathwohl et al., 2018). The ones that do not modify the loss computation are preferred, because they avoid the accumulation of errors in the forward direction and they allow the model to exploit the sparsity of discrete computation. Thus, there is a particular need for single evaluation estimators that do not modify the loss computation.

^{*}Work done partly at the Institute for Advanced Study, Princeton, NJ.

In this paper we introduce such a method. In particular, we propose a Rao-Blackwellization scheme for the straight-through variant of the Gumbel-Softmax estimator (Jang et al., 2017; Maddison et al., 2017), which comes at a minimal cost, and does not increase the number of function evaluations. The straight-through Gumbel-Softmax estimator(ST-GS, Jang et al., 2017) is a lightweight stateof-the-art single-evaluation estimator based on the Gumbel-Max trick (see Maddison et al., 2014, and references therein). The ST-GS uses the argmax over Gumbel random variables to generate a discrete random outcome in the forward pass. It computes derivatives via backpropagation through a tempered softmax of the same Gumbel sample. Our Rao-Blackwellization scheme is based on the key insight that there are many configurations of Gumbels corresponding to the same discrete random outcome and that these can be marginalized over with Monte Carlo estimation. By design, there is no need to re-evaluate the loss and the additional cost of our estimator is linear only in the number of Gumbels needed for a single forward pass. As we show, the Rao-Blackwell theorem implies that our estimator has lower mean squared error than the vanilla ST-GS. We demonstrate the effectiveness of our estimator in unsupervised parsing on the ListOps dataset (Nangia & Bowman, 2018) and on a variational autoencoder loss (Kingma & Welling, 2013; Rezende et al., 2014). We find that in practice our estimator trains faster and achieves better test set performance. The magnitude of the improvement depends on several factors, but is particularly pronounced at small batch sizes and low temperatures.

2 BACKGROUND

For clarity, we consider the following simplified scenario. Let $D \sim p_{\theta}$ be a discrete random variable $D \in \{0,1\}^n$ in a one-hot encoding, $\sum D_i = 1$, with distribution given by $p_{\theta}(D) \propto \exp(D^T \theta)$ where $\theta \in \mathbb{R}^n$. Given a continuously differentiable $f : \mathbb{R}^{2n} \to \mathbb{R}$, we wish to minimize,

$$\min_{\theta} \mathbb{E}[f(D, \theta)],\tag{1}$$

where the expectation is taken over all of the randomness. In general θ may be computed with some neural network, so our aim is to derive estimators of the total derivative of the expectation with respect to θ for use in stochastic gradient descent. This framework covers most simple discrete latent variable models, including variational autoencoders (Kingma & Welling, 2013; Rezende et al., 2014).

The REINFORCE estimator (Glynn, 1990; Williams, 1992) is unbiased (under certain smoothness assumptions) and given by:

$$\nabla_{\text{REINF}} := f(D, \theta) \frac{\partial \log p_{\theta}(D)}{\partial \theta} + \frac{\partial f(D, \theta)}{\partial \theta}.$$
 (2)

Without careful use of control variates (Mnih & Gregor, 2014; Tucker et al., 2017; Grathwohl et al., 2018), the REINFORCE estimator tends to have prohibitively high variance. To simplify exposition we assume henceforth that $f(D,\theta)=f(D)$ does not depend on θ , because the dependence of $f(D,\theta)$ on θ is accounted for in the second term of (2), which is shared by most estimators and generally has low variance.

One strategy for reducing the variance is to introduce bias through a relaxation (Jang et al., 2017; Maddison et al., 2017). Define the tempered softmax $\operatorname{softmax}_{\tau}: \mathbb{R}^n \to \mathbb{R}^n$ by $\operatorname{softmax}_{\tau}(x)_i = \exp(x_i/\tau)/\sum_{j=1}^n \exp(x_j/\tau)$. The relaxations are based on the observation that the sampling of D can be reparameterized using Gumbel random variables and the zero-temperature limit of the tempered softmax under the coupling:

$$D = \lim_{\tau \to 0} S_{\tau}; \qquad S_{\tau} = \operatorname{softmax}_{\tau}(\theta + G)$$
(3)

where G is a vector of i.i.d. $G_i \sim \text{Gumbel random variables}$. At finite temperatures S_τ is known as a Gumbel-Softmax (GS) (Jang et al., 2017) or concrete (Maddison et al., 2017) random variable, and the relaxed loss $\mathbb{E}[f(S_\tau, \theta)]$ admits the following reparameterization gradient estimator for $\tau > 0$:

$$\nabla_{GS} := \frac{\partial f(S_{\tau})}{\partial S_{\tau}} \frac{d \operatorname{softmax}_{\tau}(\theta + G)}{d\theta}.$$
 (4)

¹For a function $f(x_1, x_2)$, $\partial f(z_1, z_2)/\partial x_1$ is the partial derivative (e.g., a gradient vector) of f in the first variable evaluated at z_1, z_2 . For a function $g(\theta)$, $dg/d\theta$ is the total derivative of g in θ . For example, $d \operatorname{softmax}_{\tau}(\theta + G)/d\theta$ is the Jacobian of the tempered softmax evaluated at the random variable $\theta + G$.

This is an unbiased estimator of the gradient of $\mathbb{E}[f(S_{\tau},\theta)]$, but a biased estimator of our original problem (1). For this to be well-defined f must be defined on the interior of the simplex (where S_{τ} sits). This estimator has the advantage that it is easy to implement and generally low-variance, but the disadvantage that it modifies the forward computation of f and is biased. Henceforth, we assume D, S_{τ} , and G are coupled almost surely through (3).

Another popular family of estimators are the so-called *straight-through estimators* (c.f., Bengio et al., 2013; Chung et al., 2017). In this family, the forward computation of f is unchanged, but backpropagation is computed "through" a surrogate. One popular variant takes as a surrogate the tempered probabilities of D, resulting in the *slope-annealed straight-through estimator* (ST):

$$\nabla_{\mathrm{ST}} := \frac{\partial f(D)}{\partial D} \frac{d \operatorname{softmax}_{\tau}(\theta)}{d\theta}.$$
 (5)

The most popular variant (Jang et al., 2017) is known as the *straight-through Gumbel-Softmax* (ST-GS). The surrogate for ST-GS is S_{τ} , whose Gumbels are coupled to D through (3):

$$\nabla_{\text{STGS}} := \frac{\partial f(D)}{\partial D} \frac{d \operatorname{softmax}_{\tau}(\theta + G)}{d\theta}.$$
 (6)

The straight-through family has the advantage that they tend to be low-variance and f need not be defined on the interior of the simplex (although f must be differentiable at the corners). This family has the disadvantage that they are not known to be unbiased estimators of *any* gradient. These estimators are quite popular in practice, because they preserve the forward computation of f, which prevents the forward propagation of errors and maintains sparsity (Choi et al., 2017; Chung et al., 2017; Bengio et al., 2013).

All of the estimators discussed in this paper can be computed by any of the standard automatic differentiation software packages using a single evaluation of f on a realization of D or some underlying randomness. We present implementation details for these and our Gumbel-Rao estimator in the Appendix, emphasizing the surrogate loss framework (Schulman et al., 2015; Weber et al., 2019) and considering the multiple stochastic layer case not covered by (1).

3 GUMBEL-RAO GRADIENT ESTIMATOR

3.1 RAO-BLACKWELLIZATION OF ST-GUMBEL-SOFTMAX

We now derive our Rao-Blackwelization scheme for the ST-GS estimator. Our approach is based on the observation that there is a *many-to-one* relationship between realizations of $\theta+G$ and D in the coupling described by (3) and that the variance introduced by $\theta+G$ can be marginalized out. The resulting estimator, which we call the *Gumbel-Rao* (*GR*) estimator, is guaranteed by the Rao-Blackwell theorem to have lower variance than ST-GS. In the next subsection we turn to the practical question of carrying out this marginalization.

In the Gumbel-max trick (3), D is a one-hot indicator of the index of $\arg\max_i \{\theta_i + G_i\}$. Because this argmax operation is non-invertible, there are many configurations of $\theta + G$ that correspond to a single D outcome. Consider an alternate factorization of the joint distribution of $(\theta + G, D)$: first sample $D \sim p_\theta$, and then $\theta + G$ given D. In this view, the Gumbels are auxillary random variables, at which the Jacobian of the tempered softmax is evaluated and which locally increase the variance of the estimator. This local variance can be removed by marginalization. This is the key insight of our GR estimator, which is given by,

$$\nabla_{GR} := \frac{\partial f(D)}{\partial D} \mathbb{E} \left[\frac{d \operatorname{softmax}_{\tau}(\theta + G)}{d\theta} \middle| D \right]. \tag{7}$$

It is not too difficult to see that $\nabla_{\rm GR} = \mathbb{E}\left[\nabla_{\rm STGS}|D\right]$. By the tower rule of expectation, GR has the same expected value as ST-GS and is an instance of a Rao-Blackwell estimator (Blackwell, 1947; Rao, 1992). Thus, it has the same mean as ST-GS, but a lower variance. Taken together, these facts imply that GR enjoys a lower mean squared error (*not* a lower bias) than ST-GS.

Proposition 1. Let ∇_{STGS} and ∇_{GR} be the estimators defined in (6) and (7). Let $\nabla_{\theta} := d\mathbb{E}[f(D)]/d\theta$ be the true gradient that we are trying to estimate. We have

$$\mathbb{E}\left[\left\|\nabla_{GR} - \nabla_{\theta}\right\|^{2}\right] \leq \mathbb{E}\left[\left\|\nabla_{STGS} - \nabla_{\theta}\right\|^{2}\right].$$
 (8)

Proof. The proposition follows from Jensen's inequality and the linearity of expectations, see C.1. \Box

While GR is only guaranteed to reduce the variance of ST-GS, Proposition 1 guarantees that, as a function of τ , the MSE of GR is a pointwise lower bound on ST-GS. This means GR can be used for estimation at lower temperatures, where ST-GS has high variance and low bias. Empirically, we observe that our estimator indeed facilitates training at lower temperatures and thus results in an estimator that improves in both bias and variance over ST-GS. Thus, this estimator retains the favourable properties of the ST-GS (single, unmodified evaluation of f) while improving its performance.

3.2 MONTE CARLO APPROXIMATION

The GR estimator requires computing the expected value of the Jacobian of the tempered softmax over the distribution $\theta + G|D$. Unfortunately, an analytical expression for this is only available in the simplest cases.² In this section we provide a simple Monte Carlo (MC) estimator with sample size K for $\mathbb{E}[dS_{\tau}/d\theta|D]$, which we call the *Gumbel-Rao Monte Carlo Estimator (GR-MCK)*. This estimator can be computed locally at a cost that only scales like nK (the arity of D times K).

They key property exploited by GR-MCK is that $\theta + G|D$ can be reparameterized in the following closed form. Given a realization of D such that $D_i = 1$, $Z(\theta) = \sum_{i=1}^n \exp(\theta_i)$, and $E_j \sim \text{exponential i.i.d.}$, we have the following equivalence in distribution (Maddison et al., 2014; Maddison, 2016; Tucker et al., 2017).

$$\theta_j + G_j | D \stackrel{d}{=} \begin{cases} -\log(E_j) + \log Z(\theta) & \text{if } j = i \\ -\log\left(\frac{E_j}{\exp(\theta_j)} + \frac{E_i}{Z(\theta)}\right) & \text{o.w.} \end{cases}$$
(9)

With this in mind, we define the GR-MCK estimator:

$$\nabla_{\text{GRMC}K} := \frac{\partial f(D)}{\partial D} \left[\frac{1}{K} \sum_{k=1}^{K} \frac{d \operatorname{softmax}_{\tau}(\theta + G^{k})}{d\theta} \right], \tag{10}$$

where $G^k \sim \theta + G|D$ i.i.d. using the reparameterization (9). Note that the total derivative $d \operatorname{softmax}_{\tau}(\theta + G^k)/d\theta$ is taken through both θ and G^k . For the case K=1, our estimator reduces to the standard ST-GS estimator. The cost for drawing multiple samples $G^k \sim \theta + G|D$ scales only *linearly* in the arity of D and is usually negligible in modern applications, where the bulk of computation accrues from the computation of f. Moreover, drawing multiple samples of $\theta + G|D$ can easily be parallelised on modern workstations (GPUs, etc.). Our estimator remains a single-evaluation estimator under this scheme, because the loss function f is still only evaluated at D. Finally, as with GR, the GR-MCK is guaranteed to improve in MSE over ST-GS for any $K \geq 1$, as confirmed in Proposition 2.

Proposition 2. Let ∇_{STGS} and $\nabla_{\text{GRMC}K}$ be the estimators defined in (6) and (10). Let $\nabla_{\theta} := d\mathbb{E}[f(D)]/d\theta$ be the true gradient that we are trying to estimate. For all $K \geq 1$, we have

$$\mathbb{E}\left[\left\|\nabla_{\text{GRMC}K} - \nabla_{\theta}\right\|^{2}\right] \leq \mathbb{E}\left[\left\|\nabla_{\text{STGS}} - \nabla_{\theta}\right\|^{2}\right].$$
 (11)

Proof. The proposition follows from Jensen's inequality and the linearity of expectations, see C.2. \Box

3.3 Variance Reduction in Minibatches

The variance of GR-MCK can be reduced by increasing K or by averaging B i.i.d. samples of the GR-MCK estimator. An average of i.i.d. samples $\nabla^b_{\mathrm{GRMC}K}$ for $b \in \{1,\ldots,B\}$ is an generalization of minibatching by sampling data points with replacement. In this subsection, we consider the effect of increasing K and K separately.

 $^{^2}$ For example, in the case of n=2 (binary) and $\tau=1$ an analytical expression for the GR estimator is available.

Let $\nabla^b_{\mathrm{GRMC}K}$ be i.i.d. as $\nabla_{\mathrm{GRMC}K}$ for $b \in \{1,\ldots,B\}$ and define the following "minibatched" GR-MCK estimator:

$$\overline{\nabla}_{\text{GRMC}K}^{1:B} := \frac{1}{B} \sum_{b=1}^{B} \nabla_{\text{GRMC}K}^{b}.$$
 (12)

Proposition 3 summarizes the scaling of the variance of (12), and is an elementary application of the law of total variance.

Proposition 3. Let ∇_{STGS} , ∇_{GR} and $\overline{\nabla}_{GRMCK}^{1:B}$ be the estimators defined in (6), (7) and (12). We have

$$\operatorname{var}\left[\overline{\nabla}_{\mathrm{GRMC}K}^{1:B}\right] = \frac{\mathbb{E}\left[\operatorname{var}\left[\nabla_{\mathrm{STGS}}|D\right]\right]}{BK} + \frac{\operatorname{var}\left[\nabla_{\mathrm{GR}}\right]}{B}$$
(13)

where var is the trace of the covariance matrix.

Proof. The proposition follows directly from the law of total variance, see C.3. \Box

As expected the total variance of $\overline{\nabla}_{\mathrm{GRMC}K}^{1:B}$ decreases like 1/B. The key point of Proposition 3 is that the component of the variance that K reduces can also be reduced by increasing the batch size B. This suggests that the effect of GR-MCK will be most pronounced at small batch sizes. Proposition 3 also indicates that there are diminishing returns to increasing K for a fixed batch size B, such that the variance of GR-MCK will eventually be dominated by the right-hand term of (13). In our experimental section, we explore various K and study the effect on gradient estimation in more detail.

Finally, we note that the choice of a Monte Carlo scheme to approximate $\mathbb{E}\left[dS_{\tau}/d\theta|D\right]$ permits the use of additional well-known variance reduction methods to improve the estimation properties of our gradient estimator. For example, antithetic variates or importance sampling are sensible methods to explore in this setting (Kroese et al., 2013). For low-dimensional discrete random variables, Gaussian quadrature or other numerical methods could be employed. However, we found the simple Monte Carlo scheme described above effective in practice and report results based on this procedure in the experimental section.

4 RELATED WORK

The idea of using Rao-Blackwellization to reduce the variance of gradient estimators for discrete latent variable models has been explored in machine learning. For example, Liu et al. (2018) describe a sum-and-sample style estimator that analytically computes part of the expectation to reduce the variance of the gradient estimates. The favorable properties of their estimator are due to the Rao-Blackwell theorem. Kool et al. (2020) describe a gradient estimator based on sampling without replacement. Their estimator emerges naturally as the Rao-Blackwell estimator of the importance-weighted estimator (Vieira, 2017) and the estimator described by Liu et al. (2018). Both of these estimators rely on *multiple* function evaluations to compute a gradient estimate. In contrast, our work is the first to consider Rao-Blackwellisation in the context of a *single-evaluation* estimator.

5 EXPERIMENTS

5.1 PROTOCOL

In this section, we study the effectiveness of our gradient estimator in practice. In particular, we evaluate its performance with respect to the temperature τ , the number of MC samples K and the batch size B. We measure the variance reduction and improvements in MSE our estimator achieves in practice, and assess whether its lower variance gradient estimates accelerate the convergence on the objective or improve final test set performance. Our focus is on single-evaluation gradient estimation and we compare against other non-relaxing estimators (ST, ST-GS and REINFORCE with a running mean as a baseline) and relaxing estimators (GS), where permissible. Experimental details are given in Appendix D.

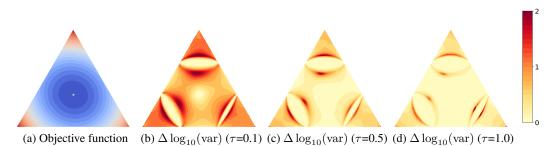


Figure 1: Our estimator (GR-MCK) effectively reduces the variance over the entire simplex and is particularly effective at low temperatures. Contours for the quadratic programme in three dimensions (1a) and difference in log10-trace of the covariance matrix between ST-GS and GR-MC1000 at different temperatures (1b, 1c, 1d). Warmer means difference is larger.

First, we consider a toy example which allows us to explore and visualize the variance of our estimator and suggests that it is particularly effective at low temperatures. Next, we evaluate the effect of τ and K in a latent parse tree task which does not permit the use of relaxed gradient estimators. Here, our estimator facilitates training at low temperatures to improve overall performance and is effective even with few MC samples. Finally, we train variational auto-encoders with discrete latent variables (Kingma & Welling, 2013; Rezende et al., 2014). Our estimator yields improvements at small batch sizes and obtains competitive or better performance than the GS estimator at the largest arity.

5.2 QUADRATIC PROGRAMMING ON THE SIMPLEX

As a toy problem, we consider the problem of minimizing a quadratic program $(p-c)^\intercal Q(p-c)$ over the probability simplex $\Delta^{n-1}=\{p\in R^n: p_i\geq 0, \sum_{i=1}^n p_i=1\}$ for $Q\in R^{n\times n}$ positive-definite and $c\in R^n$. This problem may be reframed as the following stochastic optimization problem,

$$\min_{p \in \Delta^{n-1}} \mathbb{E}[(D-c)^{\mathsf{T}} A(p)(D-c)],$$

where $D \sim \mathrm{Discrete}(p)$ and $A_{ii}(p) = \frac{(p_i - c_i)^2}{p_i - 2p_i c_i + c_i^2} Q_{ii}$ and $A_{ij}(p) = \frac{(p_i - c_i)(p_j - c_j)}{c_i c_j - p_i c_j - c_i p_j} Q_{ij}$ for $i \neq j$. While solving the above problem is simple using standard methods, it provides a useful testbed to evaluate the effectiveness of our variance reduction scheme. For this purpose, we consider $Q_{ij} = \exp\left(-2|i-j|\right)$ and $c_i = \frac{1}{3}$ in three dimensions.

Our estimator reduces the variance in the gradient estimation over the entire simplex and is particularly effective at low temperatures in this problem. In Figure 1, we compare the log10-trace of the covariance matrix of ST-GS and GR-MC1000 at three different temperatures and display their difference over the entire domain. The improvement is universal. The pattern is not always intuitive (oval bull's eyes), despite the simplicity of the objective function. Compared with ST-GS, our estimator on this example appears more effective closer to the corners and edges, which is important for learning discrete distributions. At lower temperatures, the difference between the two estimators becomes particularly acute. This suggests that our estimator may train better at lower temperatures and be more responsive to optimizing over the temperature to successfully trade off bias and variance.

5.3 Unsupervised Parsing on ListOps

Straight-through estimators feature prominently in NLP (Martins et al., 2019) where latent discrete structure arises naturally, but the use of relaxations is often infeasible. Therefore, we evaluate our estimator in a latent parse tree task on subsets of the ListOps dataset (Nangia & Bowman, 2018). This dataset contains sequences of prefix arithmetic expressions x (e.g., $\max[3\min[82]]$) that evaluate to an integer $y \in \{0, 1, \dots 9\}$. The arithmetic syntax induces a latent parse tree T. We consider the model by (Choi et al., 2017) that learns a distribution over plausible parse trees of a given sequence to maximize

$$\underset{q_{\theta}(T|x)}{\mathbb{E}} \left[\log p_{\phi}(y|T,x) \right].$$

Table 1: Our estimator (GR-MCK) facilitates training at lower temperatures with improved performance on the latent parse tree task. Best test classification accuracy on the ListOps dataset selected on the validation set. Best estimator at given temperature in bold, best estimator across temperatures in italics. Higher is better.

	$L \le 10$				$L \le 25$		$L \le 50$		
ESTIMATOR	$\tau = 0.01$	$\tau = 0.1$	$\tau = 1.0$	$\tau = 0.01$	$\tau = 0.1$	$\tau = 1.0$	$\tau = 0.01$	$\tau = 0.1$	$\tau = 1.0$
ST-GS	38.8	59.3	65.8	41.2	57.1	60.2	46.8	56.8	59.6
GR-MC10	66.4	66.9	66.7	60.7	60.8	60.9	58.7	59.1	59.6
GR-MC100	65.6	66.3	65.9	60.0	61.3	61.2	59.6	59.1	59.6
GR-MC1000	66.5	67.1	67.0	60.2	60.9	61.2	60.0	59.8	59.9

Both the conditional distribution over parse trees $q_{\theta}(T|x)$ and the classifier $p_{\phi}(y|T,x)$ are parameterized using neural networks. In this model, a parse tree $T \sim q_{\theta}(T|x)$ for a given sentence is sampled bottom-up by successively combining the embeddings of two tokens that appear in a given sequence until a single embedding for the entire sequence remains. This is then used for performing the subsequent classification. Because it is computationally infeasible to marginalize over all trees, Choi et al. (2017) rely on the ST-GS estimator for training. We compare this estimator against our estimator GR-MCK with $K \in \{10,100,1000\}$. We consider temperatures $\tau \in \{0.01,0.1,1.0\}$ and experiment with shallow and deeper trees by considering sequences of length L up to 10, 25 and 50. All models are trained with stochastic gradient descent with a batch size equal to the maximum L. Details are in Appendix D.1.

Our estimator facilitates training at lower temperatures and achieves better final test set accuracy than ST-GS (Table 1). Increasing K improves the performance at low temperatures, where the differences between the estimators are most pronounced. Overall, across all temperatures this results in modest improvements, particularly for shallow trees and small batch sizes. We also find evidence for diminishing returns: The differences between ST-GS and GR-MC10 are larger than between GR-MC100 or GR-MC1000, suggesting that our estimator is effective even with few MC samples.

5.4 GENERATIVE MODELING WITH DISCRETE VARIATIONAL AUTO-ENCODERS

Finally, we train variational auto-encoders (Kingma & Welling, 2013; Rezende et al., 2014) with discrete latent random variables on the MNIST dataset of handwritten digits (LeCun & Cortes, 2010). We used the fixed binarization of (Salakhutdinov & Murray, 2008) and the standard split into train, validation and test sets. Our objective is to maximize the following variational lower bound on the log-likelihood,

$$\log p(x) > \underset{q_{\theta}(D^{i}|x)}{\mathbb{E}} \left[\log \left(\frac{1}{M} \sum_{j=1}^{M} \frac{p_{\phi}(x, D^{i})}{q_{\theta}(D^{j}|x)} \right) \right]$$

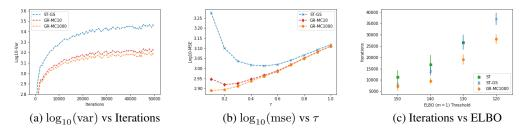


Figure 2: Our estimator (GR-MCK) effectively reduces the variance over the entire training trajectory (2a), achieves a lower mean squared error at a lower temperature (2b) and converges faster than ST and ST-GS on the discrete VAE objective (2c). Log10-trace of the covariance matrix over a training trajectory (2a) and log10-MSE (2b) at different temperatures during training, average number of iterations and standard error to reach various thresholds of the objective on the validation set (2c).

Table 2: Our estimator (GR-MCK) outperforms other straight-through estimators for discrete-latent-space VAE objectives on the MNIST dataset and is competitive with the Gumbel-Softmax (GS) at large arities. Best bound on the test negative log-likelihood selected on the validation set. Best straight-through estimator in bold, best estimator in italics. Lower is better.

	BINARY		4-	ARY	8	ARY	16-ary	
ESTIMATOR	B = 20	B = 200						
GS	98.2	96.4	95.7	93.8	95.5	92.3	96.8	94.3
REINFORCE	202.6	121.4	173.7	122.2	203.9	124.9	169.4	129.5
ST	105.5	103.1	106.2	104.5	107.2	105.1	108.2	104.5
ST-GS	100.7	97.1	99.1	93.7	98.0	92.8	98.8	92.6
GR-MC10	100.7	97.4	97.8	93.8	97.4	93.1	97.9	92.4
GR-MC100	100.6	96.8	97.5	94.0	96.8	92.2	97.3	92.4
GR-MC1000	100.5	97.0	97.6	93.5	96.5	92.5	96.8	92.2

where x denotes the input image and $D^i \sim q_\theta(D^i|x)$ denotes a vector of discrete latent random variables. This objective takes a form in equation (1). For training, the bound is approximated using only a single sample (M=1). For final validation and testing, we use 5000 samples (M=5000). Both the generative model $p_\phi(x,D)$ and the variational distributions $q_\theta(D|x)$ were parameterized using neural networks. We experiment with different batch sizes and discrete random variables of arities in $\{2,4,8,16\}$ as in Maddison et al. (2017). To facilitate comparisons, we do not alter the total dimension of the latent space and train all models for 50,000 iterations using stochastic gradient descent with momentum. Hyperparameters are optimised for each estimator using random search (Bergstra & Bengio, 2012) over twenty independent runs. More details are given in Appendix D.2.

Our estimator effectively reduces the variance over the entire training trajectory (Figure 2a). Even a small number of MC samples (K=10) results in sizable variance reductions. The variance reduction compares favorably to the magnitude of the mini-batch variance (Appendix E). As a result, our estimator facilitates training at lower temperatures and features a lower MSE (Figure 2b). During training our estimator can trade off bias and variance to improve the gradient estimation. Empirically, we observed that on this task, the best models using ST-GS trained at an average temperature of 0.65, while the best models using GR-MC1000 trained at an average temperature of 0.35. This is interesting, because it indicates that our estimator may make the use of temperature annealing during training more effective. We find lower variance gradient estimates improve convergence of the objective (Figure 2c). GR-MC1000 reaches various performance thresholds on the validation set with reliably fewer iterations than ST or ST-GS. This effect is observable at different arities and persistent over the entire training trajectory.

For final test set performance, our estimator outperforms ST and REINFORCE (Table 2). The improvements over ST-GS extend up to two nats (for batch size 20, 16-ary) at small batch sizes and are more modest at large batch sizes as expected (also see Appendix E). This confirms that our estimator might be particularly effective in settings, where training at high batch sizes is prohibitively expensive. The improvements from increasing the number of MC samples tend to saturate at K=100 on this task. Further, our results suggest that relaxed estimators may be preferred (if they can be used) for discrete random variables of smaller arity. For example, the GS estimator outperforms all straight-through estimators for binary variables for both batch sizes. For large arities however, we find that straight-through estimators can perform competitively: Our estimator GR-MC1000 achieves the best performance overall and outperforms the GS estimator for 16-ary variables.

6 Conclusion

We introduced the Gumbel-Rao estimator, a new single-evaluation non-relaxing gradient estimator for models with discrete random variables. Our estimator is a Rao-Blackwellization of the state-of-the-art straight-through Gumbel-Softmax estimator. It enjoys lower variance and can be implemented efficiently using Monte Carlo methods. In particular and in contrast to most other work, it does not require additional function evaluations. Empirically, our estimator improved final test set performance

in an unsupervised parsing task and on a variational auto-encoder loss. It accelerated convergence on the objective and compared favorably to other standard gradient estimators. Even though the gains were sometimes modest, they were persistent and particularly pronounced when models were trained at low temperatures or with small batch sizes. We expect that our estimator will be most effective in such settings and that further gains may be uncovered when combining our Rao-Blackwellisation scheme with an annealing schedule for the temperature. Finally, we hope that our work inspires further exploration of the use of Rao-Blackwellisation for gradient estimation.

ACKNOWLEDGEMENTS

MBP gratefully acknowledges support from the Max Planck ETH Center for Learning Systems. CJM is grateful for the support of the James D. Wolfensohn Fund at the Institute of Advanced Studies in Princeton, NJ. Resources used in preparing this research were provided, in part, by the Sustainable Chemical Processes through Catalysis (Suchcat) National Center of Competence in Research (NCCR), the Province of Ontario, the Government of Canada through CIFAR, and companies sponsoring the Vector Institute.

REFERENCES

- Yoshua Bengio, Nicholas Léonard, and Aaron Courville. Estimating or Propagating Gradients Through Stochastic Neurons for Conditional Computation. *arXiv e-prints*, art. arXiv:1308.3432, Aug 2013.
- James Bergstra and Yoshua Bengio. Random search for hyper-parameter optimization. *Journal of machine learning research*, 13(Feb):281–305, 2012.
- David Blackwell. Conditional expectation and unbiased sequential estimation. *Ann. Math. Statist.*, 18(1):105–110, 03 1947. doi: 10.1214/aoms/1177730497.
- Yuri Burda, Roger Grosse, and Ruslan Salakhutdinov. Importance weighted autoencoders. *arXiv* preprint arXiv:1509.00519, 2015.
- Jihun Choi, Kang Min Yoo, and Sang-goo Lee. Unsupervised learning of task-specific tree structures with tree-lstms. In *CoRR*, 2017.
- Junyoung Chung, Sungjin Ahn, and Yoshua Bengio. Hierarchical multiscale recurrent neural networks. In *International Conference on Learning Representations*, 2017.
- Andrew Davis and Itamar Arel. Low-rank approximations for conditional feedforward computation in deep neural networks. *arXiv preprint arXiv:1312.4461*, 2013.
- Peter W Glynn. Likelihood ratio gradient estimation for stochastic systems. *Communications of the ACM*, 33(10):75–84, 1990.
- Will Grathwohl, Dami Choi, Yuhuai Wu, Geoffrey Roeder, and David Duvenaud. Backpropagation through the void: Optimizing control variates for black-box gradient estimation. In *International Conference on Learning Representations*, 2018.
- Shixiang Gu, Sergey Levine, Ilya Sutskever, and Andriy Mnih. Muprop: Unbiased backpropagation for stochastic neural networks. In *International Conference on Learning Representations*, 2016.
- Eric Jang, Shixiang Gu, and Ben Poole. Categorical Reparametrization with Gumble-Softmax. In *International Conference on Learning Representations (ICLR 2017)*, 2017.
- Diederik P Kingma and Max Welling. Auto-Encoding Variational Bayes. *arXiv e-prints*, art. arXiv:1312.6114, Dec 2013.
- Wouter Kool, Herke van Hoof, and Max Welling. Estimating gradients for discrete random variables by sampling without replacement. In *International Conference on Learning Representations*, 2020.
- Dirk P Kroese, Thomas Taimre, and Zdravko I Botev. *Handbook of monte carlo methods*, volume 706. John Wiley & Sons, 2013.

- Yann LeCun and Corinna Cortes. MNIST handwritten digit database. *URL http://yann. lecun. com/exdb/mnist*, 2010. URL http://yann.lecun.com/exdb/mnist/.
- Runjing Liu, Jeffrey Regier, Nilesh Tripuraneni, Michael I Jordan, and Jon McAuliffe. Raoblackwellized stochastic gradients for discrete distributions. *arXiv preprint arXiv:1810.04777*, 2018.
- Ryan Lowe, Yi Wu, Aviv Tamar, Jean Harb, Pieter Abbeel, and Igor Mordatch. Multi-agent actorcritic for mixed cooperative-competitive environments. *CoRR*, abs/1706.02275, 2017. URL http://arxiv.org/abs/1706.02275.
- Chris J. Maddison. A Poisson process model for Monte Carlo. In Tamir Hazan, George Papandreou, and Daniel Tarlow (eds.), *Perturbation, Optimization, and Statistics*. MIT Press, 2016.
- Chris J. Maddison, Daniel Tarlow, and Tom Minka. A* Sampling. In *Advances in Neural Information Processing Systems* 27, 2014.
- Chris J. Maddison, Andriy Mnih, and Yee Whye Teh. The Concrete Distribution: A Continuous Relaxation of Discrete Random Variables. In *International Conference on Learning Representations*, 2017.
- André F. T. Martins, Tsvetomila Mihaylova, Nikita Nangia, and Vlad Niculae. Latent structure models for natural language processing. In *Proceedings of the 57th Annual Meeting of the Association for Computational Linguistics: Tutorial Abstracts*, pp. 1–5, Florence, Italy, July 2019. Association for Computational Linguistics. doi: 10.18653/v1/P19-4001. URL https://www.aclweb.org/anthology/P19-4001.
- Andriy Mnih and Karol Gregor. Neural variational inference and learning in belief networks. In *Proceedings of the 31st International Conference on International Conference on Machine Learning-Volume 32*, pp. II–1791, 2014.
- Andriy Mnih and Danilo J Rezende. Variational inference for monte carlo objectives. In *Proceedings* of the 33rd International Conference on International Conference on Machine Learning-Volume 48, pp. 2188–2196, 2016.
- Igor Mordatch and Pieter Abbeel. Emergence of grounded compositional language in multi-agent populations. *CoRR*, abs/1703.04908, 2017. URL http://arxiv.org/abs/1703.04908.
- Nikita Nangia and Samuel R. Bowman. Listops: A diagnostic dataset for latent tree learning, 2018.
- C. Radhakrishna Rao. Information and the accuracy attainable in the estimation of statistical parameters. In Samuel Kotz and Norman L. Johnson (eds.), *Breakthroughs in Statistics: Foundations and Basic Theory*, pp. 235–247, New York, NY, 1992. Springer New York.
- Danilo Jimenez Rezende, Shakir Mohamed, and Daan Wierstra. Stochastic backpropagation and approximate inference in deep generative models. In *International Conference on Machine Learning*, pp. 1278–1286, 2014.
- Ruslan Salakhutdinov and Iain Murray. On the quantitative analysis of deep belief networks. In *Proceedings of the 25th international conference on Machine learning*, pp. 872–879, 2008.
- John Schulman, Nicolas Heess, Theophane Weber, and Pieter Abbeel. Gradient estimation using stochastic computation graphs. In *Advances in Neural Information Processing Systems*, pp. 3528– 3536, 2015.
- George Tucker, Andriy Mnih, Chris J. Maddison, and Jascha Sohl-Dickstein. REBAR: Low-variance, unbiased gradient estimates for discrete latent variable models. In *Neural Information Processing Systems*, 2017.
- Tim Vieira. Estimating means in a finite universe, 2017. URL https://timvieira. github. io/blog/post/2017/07/03/estimating-means-in-a-finite-universe, 2017.
- Théophane Weber, Nicolas Heess, Lars Buesing, and David Silver. Credit assignment techniques in stochastic computation graphs. In *The 22nd International Conference on Artificial Intelligence and Statistics*, pp. 2650–2660, 2019.

Ronald J Williams. Simple statistical gradient-following algorithms for connectionist reinforcement learning. *Machine learning*, 8(3-4):229–256, 1992.

Zichao Yang, Zhiting Hu, Ruslan Salakhutdinov, and Taylor Berg-Kirkpatrick. Improved variational autoencoders for text modeling using dilated convolutions. *CoRR*, abs/1702.08139, 2017. URL http://arxiv.org/abs/1702.08139.

A IMPLEMENTING GRADIENT ESTIMATORS BY MODIFYING BACKPROPAGATION

An advantage of the GRMC-K estimator is the ease with which it can be implemented using automatic differentiation software. Here, we provide a pseudo code template for such an implementation.

B IMPLEMENTING GRADIENT ESTIMATORS WITH THE SURROGATE LOSS FRAMEWORK

In this section, we consider an alternative framework for implementing the gradient estimators presented in the main body. This framework is due to (Schulman et al., 2015) and known as the surrogate loss framework. The key idea is that after the forward pass through a stochastic computation graph, all sampling decisions have been taken. Therefore, any gradient can be written as resulting from the differentiation of a surrogate objective in a deterministic computation graph.

Our exposition in the main body only considered a simplified scenario with a single discrete random variable. Therefore, we present here two cases, involving a layer of multiple and a cascade of discrete random variables. These two cases are general, because any case can be reduced to either of these two or a combination of them.

For ease of exposition, we again do not consider any direct dependence of f on the parameters of interest θ . The extension to this case is straight-forward and follows from basic calculus.

We also introduce the following notation to denote the stop of gradient flow. For $X^* = \text{stop_gradient}(X)$ indicates that the gradient flow is interrupted at X and no gradient information is passed backward.

B.1 PARALLEL CASE

Let D^1,\ldots,D^m be a sequence of independent random variables. For $j\leq m$, let D^j be a discrete random variable $D^j\in\{0,1\}^n$ in a one-hot encoding, $\sum D_i^j=1$, with distribution given by $p_{\theta^j}(D^j)\propto \exp(D^{j^T}\theta)$ where $\theta^j\in\mathbb{R}^n$. Further, let S^j_{τ} be defined analogously to equation (3). Given a continuously differentiable $f:\mathbb{R}^{mn}\to\mathbb{R}$, we wish to minimize

$$\min_{a} \mathbb{E}\left[f(D^{1}, \dots D^{m})\right],\tag{14}$$

where the expectation is taken over all m random variables.

In this setting, ∇_{REINF} can be computed by differentiating the following surrogate objec-

tive,

$$f(D^{1*}, \dots D^{m*}) \sum_{j=1}^{m} \log p_{\theta^j}(D^j)$$
 (15)

In this setting, ∇_{GS} can be computed by differentiating the following surrogate objective,

$$f(S^1_{\tau}, \dots S^m_{\tau}) \tag{16}$$

In this setting, ∇_{ST} can be computed by differentiating the following surrogate objective,

$$\sum_{j=1}^{m} \left(\frac{\partial f(D^1, \dots D^m)}{\partial D^j} \right)^* \operatorname{softmax}_{\tau}(\theta^j)$$
 (17)

In this setting, ∇_{STGS} can be computed by differentiating the following surrogate objective,

$$\sum_{i=1}^{m} \left(\frac{\partial f(D^1, \dots D^m)}{\partial D^j} \right)^* S_{\tau}^j \tag{18}$$

In this setting, ∇_{GRMCK} can be computed by differentiating the following surrogate objective,

$$\sum_{j=1}^{m} \left(\frac{\partial f(D^1, \dots D^m)}{\partial D^j} \right)^* \left[\frac{1}{K} \sum_{k=1}^K S_{\tau}^{jk} \right]$$
 (19)

B.2 SEQUENTIAL CASE

Let D^1,\ldots,D^m be a sequence of non-independent random variables. For $j\leq m$, let D^j be a discrete random variable $D^j\in\{0,1\}^n$ in a one-hot encoding, $\sum D_i^j=1$, with distribution given by $p_{\theta^j}(D^j)\propto \exp(D^{j^T}\theta^j)$ where $\theta^j\in\mathbb{R}^n$. For $2\leq j\leq m$, let $\theta^j=h(D^{j-1})$, where $h:\mathbb{R}^n\to\mathbb{R}^n$ is a continuously differentiable function. Given a continuously differentiable $f:\mathbb{R}^{mn}\to\mathbb{R}$, we wish to minimize

$$\min_{\theta} \mathbb{E}\left[f(D^1, \dots, D^m)\right] \tag{20}$$

In this setting, $\nabla_{\rm REINF}$ and $\nabla_{\rm GS}$ can be computed by differentiating the surrogate objective given in the parallel case.

In this setting, ∇_{ST} can be computed by differentiating the following surrogate objective,

$$L_m := \left(\frac{\partial f(D^1, \dots, D^m)}{\partial D^m}\right)^* \operatorname{softmax}_{\tau}(\theta^m)$$
(21)

$$L_{j} := \left(\left(\frac{dL_{j+1}(D^{1}, \dots, D^{m})}{dD^{j}} \right)^{*} + \left(\frac{\partial f(D^{1}, \dots, D^{m})}{\partial D^{j}} \right)^{*} \right) \operatorname{softmax}_{\tau}(\theta^{j})$$
 (22)

In this setting, ∇_{STGS} can be computed by differentiating the following surrogate objective,

$$L_m := \left(\frac{\partial f(D^1, \dots, D^m)}{\partial D^m}\right)^* \operatorname{softmax}_{\tau}(\theta^m + G^m)$$
(23)

$$L_{j} := \left(\left(\frac{dL_{j+1}(D^{1}, \dots, D^{m})}{dD^{j}} \right)^{*} + \left(\frac{\partial f(D^{1}, \dots, D^{m})}{\partial D^{j}} \right)^{*} \right) \operatorname{softmax}_{\tau}(\theta^{j} + G^{j})$$
 (24)

In this setting, ∇_{GRMCK} can be computed by differentiating the following surrogate objective,

$$L_m := \left(\frac{\partial f(D^1, \dots, D^m)}{\partial D^m}\right)^* \left[\frac{1}{K} \sum_{k=1}^K \left(\operatorname{softmax}_{\tau}(\theta^m + G^{mk})\right)\right]$$
(25)

$$L_{j} := \left(\left(\frac{dL_{j+1}(D^{1}, \dots, D^{m})}{dD^{j}} \right)^{*} + \left(\frac{\partial f(D^{1}, \dots, D^{m})}{\partial D^{j}} \right)^{*} \right) \left[\frac{1}{K} \sum_{k=1}^{K} \left(\operatorname{softmax}_{\tau}(\theta^{j} + G^{jk}) \right) \right]$$
(26)

C PROOFS FOR THE PROPOSITIONS

In this section, we provide derivations for all the propositions given in the main body.

C.1 Proposition 1

The derivation is based on Jensen's inequality and the law of iterated expectations.

Proof.

$$\mathbb{E}\left[\left\|\nabla_{GR} - \nabla_{\theta}\right\|^{2}\right] = \mathbb{E}\left[\left\|\mathbb{E}\left[\nabla_{STGS}|D\right] - \nabla_{\theta}\right\|^{2}\right]$$
(27)

$$= \mathbb{E}\left[\left\|\mathbb{E}\left[\nabla_{\text{STGS}} - \nabla_{\theta} | D\right]\right\|^{2}\right]$$
 (28)

$$\leq \mathbb{E}\left[\mathbb{E}\left[\|\nabla_{\text{STGS}} - \nabla_{\theta}\|^{2} |D\right]\right] \tag{29}$$

$$= \mathbb{E}\left[\|\nabla_{\text{STGS}} - \nabla_{\theta}\|^{2}\right] \tag{30}$$

The inequality is strict whenever $\operatorname{var}\left[\nabla_{\operatorname{STGS}}|D\right]>0$, which is the case if $\tau<\infty$ and $|\theta_i|<\infty$ for all $i\leq n$.

C.2 Proposition 2

The derivation is based on Jensen's inequality and the linearity of expectations. For ease of exposition, denote by $\nabla_{\text{STGS}}\left(S^k|D\right)$ a particular realization of the ST-GS estimator for a given D.

Proof.

$$\mathbb{E}\left[\left\|\nabla_{\text{GRMC}K} - \nabla_{\theta}\right\|^{2}\right] = \mathbb{E}\left[\left\|\frac{1}{K}\sum_{k=1}^{K}\nabla_{\text{STGS}}\left(S^{k}|D\right) - \nabla_{\theta}\right\|^{2}\right]$$
(31)

$$\leq \mathbb{E}\left[\frac{1}{K} \sum_{k=1}^{K} \|\nabla_{\text{STGS}}\left(S^{k}|D\right) - \nabla_{\theta}\|^{2}\right]$$
(32)

$$= \frac{1}{K} \sum_{k=1}^{K} \mathbb{E}\left[\|\nabla_{\text{STGS}}\left(S^{k}|D\right) - \nabla_{\theta}\|^{2} \right]$$
 (33)

$$= \mathbb{E}\left[\|\nabla_{\text{STGS}} - \nabla_{\theta}\|^{2}\right] \tag{34}$$

The inequality is strict whenever K > 1 and $\text{var}\left[\nabla_{\text{STGS}}|D\right] > 0$, which is the case if $\tau < \infty$ and $|\theta_i| < \infty$ for all $i \leq n$.

C.3 Proposition 3

The derivation is based on the law of total variance.

Proof.

$$\operatorname{var}\left[\overline{\nabla}_{\operatorname{GRMC}K}^{1:B}\right] = \mathbb{E}\left[\operatorname{var}\left[\overline{\nabla}_{\operatorname{GRMC}K}^{1:B}|D\right]\right] + \operatorname{var}\left[\mathbb{E}\left[\overline{\nabla}_{\operatorname{GRMC}K}^{1:B}|D\right]\right]$$
(35)

$$= \mathbb{E}\left[\operatorname{var}\left[\frac{1}{B}\sum_{b=1}^{B} \nabla_{\operatorname{GRMC}K}^{b} \middle| D\right]\right] + \operatorname{var}\left[\mathbb{E}\left[\frac{1}{B}\sum_{b=1}^{B} \nabla_{\operatorname{GRMC}K}^{b} \middle| D\right]\right]$$
(36)

$$= \mathbb{E}\left[\frac{1}{B}\operatorname{var}\left[\nabla_{\operatorname{GRMC}K}|D\right]\right] + \operatorname{var}\left[\frac{1}{B}\sum_{b=1}^{B}\mathbb{E}\left[\nabla_{\operatorname{GRMC}K}|D\right]\right]$$
(37)

$$= \frac{1}{B} \mathbb{E} \left[\frac{1}{K} \operatorname{var} \left[\nabla_{\operatorname{STGS}} | D \right] \right] + \frac{1}{B} \operatorname{var} \left[\mathbb{E} \left[\nabla_{\operatorname{GRMC} K} | D \right] \right]$$
 (38)

$$= \frac{1}{BK} \mathbb{E} \left[\operatorname{var} \left[\nabla_{\text{STGS}} | D \right] \right] + \frac{1}{B} \operatorname{var} \left[\nabla_{\text{GR}} \right]$$
 (39)

D EXPERIMENTAL DETAILS

D.1 UNSUPERVISED PARSING ON LISTOPS

For our unsupervised parsing experiment on ListOps, we use the basic version of the model described in Choi et al. (2017) with an embedding dimension and hidden dimension of 128. We do not use the *leaf-rnn*. We do not use the *intra-attention module*. We do not use dropout, but set weight decay to be 1e-4. Because our interest is in using this experiment primarily as a testbed to evaluate the effectiveness of different gradient estimators for this model at different temperatures and for trees of different depth, we use a very simple experimental set-up. We rely on stochastic gradient descent without momentum to train all models. We use grid search to determine an optimal learning rate from $\{0.1, 0.2, \dots 1.0\}$ and set the temperature τ to be in $\{0.01, 0.1, 1.0\}$. We repeat five independent random runs at each setting and report the mean over the five runs. We train for ten epochs and set the batch size to be equal to the maximum sequence length L.

D.2 GENERATIVE MODELLING WITH VARIATIONAL AUTO-ENCODERS

We trained variational auto-encoders with n-ary discrete random variables with values on the corners of the hypercube $\{-1,1\}^{\log_2(n)}$. The model with arity $\{2,4,8,16\}$ included $\{240,120,80,60\}$ random variables respectively.

All models were optimized using stochastic gradient descent with momentum for 50000 steps on minibatches of size 20 and 200 respectively. Hyperparameters were randomly sampled and the best setting was selected from twenty independent runs. Learning rate and momentum were randomly sampled from $\{5,6,\ldots 50\}\times 10^{-4}$ and (0,1) respectively. We did not anneal the learning rate during training. For regularising the network, we used weight-decay, which was randomly sampled from $\{0,10^{-1},10^{-2}\ldots,10^{-6}\}$. The temperature was randomly sampled from [0.1,1.0] and not annealed throughout training.

All models were evaluated on the validation and test set using the importance-weighted bound on the log-likelihood described in Burda et al. (2015) with 5000 samples.

To estimate the variance of a gradient estimator in the VAE experiment we used 5000 randomly sampled mini-batches of size 20, for each of which we performed 100 independent forward passes and then computed the associated gradient for the parameters of the inference network. We then summed the variance to get a singe scalar measurement.

To estimate the bias of a gradient estimator in the VAE experiment, we proceeded as above to approximate the expectation for a gradient estimator. We approximated the true gradient by following this procedure for the REINFORCE algorithm.

To assess training speed, we measured the average number of iterations needed to achieve a prespecified loss threshold on the validation set. In particular, we ran multiple independent runs under the same experimental conditions for all gradient estimators. Among only runs that achieved the threshold within the total budget, we report the average number of iterations taken to cross the threshold.

E ADDITIONAL FIGURES

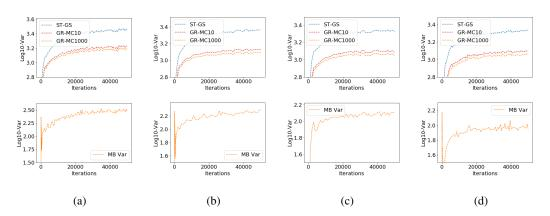


Figure 3: Our estimator (GR-MCK) effectively reduces the variance over the entire training trajectory at all arities. The variance reduction compares favorable to the minibatch variance. Columns correspond to arities, i.e. (a) binary, (b) 4-ary, (c) 8-ary, (d) 16-ary. First row, log10-trace of MC covariance matrix for various gradient estimators over iterations. Second row, log10-trace of MB covariance matrix over iterations (same for all gradient estimators).

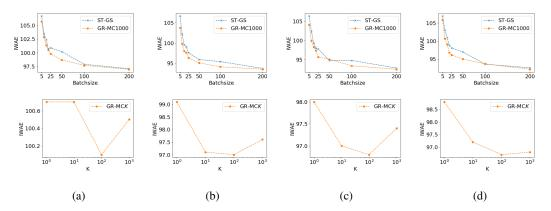


Figure 4: Increasing the number of Monte Carlo samples K to reduce variance in gradient estimation tends to improve performance. The performance difference tends to be larger at smaller batch sizes. Columns correspond to arities, i.e. (a) binary, (b) 4-ary, (c) 8-ary, (d) 16-ary. First row, IWAE on test set for best validated model trained at various batch sizes. Second row, IWAE on test set for best validated model trained at various K at batch size 20.

Table 3: Our estimator, GR-MCK, consistently achieves better performance across arities and batchsizes. The outperformance tends to be larger at smaller batchsizes. Best bound on the negative log-likelihood selected on the validation set from 20 independent runs at randomly searched hyperparameters.

		BINARY		4-ary		8-ary		16-ary	
	ESTIMATOR	VALID.	TEST	VALID.	TEST	VALID.	TEST	VALID.	TEST
BATCH- SIZE 5	ST-GS	107.7	106.7	107.8	106.7	107.5	106.4	108.1	107.0
	GR-MC1000	106.7	105.7	104.7	103.8	105.1	104.1	107.0	105.9
BATCH- SIZE 10	ST-GS	104.4	103.5	103.2	102.2	103.5	102.4	104.1	103.1
	GR-MC1000	103.7	102.9	100.8	99.8	100.9	99.9	101.8	100.7
BATCH- SIZE 15	ST-GS	103.4	102.4	100.4	99.5	100.3	99.3	101.9	101.0
	GR-MC1000	102.3	101.4	99.0	98.0	99.2	98.3	100.2	99.1
BATCH- SIZE 20	ST-GS	101.5	100.7	100.0	99.1	99.0	98.0	99.8	98.8
	GR-MC1000	101.3	100.5	98.4	97.6	97.5	96.5	97.8	96.8
BATCH- SIZE 25	ST-GS	101.7	100.9	98.6	97.6	98.8	97.8	99.0	98.1
	GR-MC1000	100.7	99.8	97.2	96.3	96.6	95.7	97.1	96.2
BATCH- SIZE 50	ST-GS	101.2	100.2	96.7	95.9	95.7	94.8	98.0	97.0
	GR-MC1000	99.5	98.7	96.0	95.1	95.9	95.1	95.9	95.0
BATCH- SIZE 100	ST-GS	98.8	97.9	96.3	95.4	95.7	94.8	94.4	93.6
	GR-MC1000	98.5	97.7	95.0	94.1	94.3	93.4	94.6	93.7
BATCH- SIZE 200	ST-GS	97.9	97.1	94.5	93.7	93.6	92.8	93.4	92.6
	GR-MC1000	97.8	97.0	94.3	93.5	93.2	92.5	93.1	92.2